

# MOON

#### **SILENT & ENERGY SAVING**

### Low-noise and low-power extract axial fan with air flow up to 155 m³/h



Fower: from 7.5 W SFP:

from 0.31 W/I/s

up to 155 m³/h

43 I/s





# Features 🚺

- Continuous or periodic exhaust ventilation of bathroom, showers, kitchens and other residential premises.
- Wall and ceiling mounting.
- Wall and ceiling mounting
- Modern design and aesthetic look.
- The casing, impeller and the front panel are made of high-quality and UV-resistant ABS plastic.
- The aerodynamic design of the impeller ensures high air flow and low noise level.
- The fan outlet pipe incorporates specially designed air rectifiers to reduce air turbulence, noise level and increase air pressure.
- The fan is equipped with a specially designed backdraft damper to prevent back flow and heat losses during the fan standby.
- ${\rm \circ}$  Ventilation shaft mounting or connection to  $\phi$  100 mm and  $\phi$  125 mm air ducts.

### Motor 🔅

- Reliable motor with low energy demand.
- Designed for continuous operation and requires no maintenance.
- Equipped with overheating protection.
- Equipped with ball bearings.

# Options 🚺 🕲 🚳

Model	Moon 10	0 / Moon 1	00 (220-240	V/60Hz) /	Moon 125
Option	S	Т	ST	н	SH
Pull cord switch	•		•		•
Turn-on delay timer		•	•	•	•
Turn-off delay timer		•	•	•	•
Humidity sensor				•	•

#### • Turn-on delay timer

• Adjustable delay time from 10 seconds to 2 minutes.

- **Turn-off delay timer** • Adjustable delay time from 2 to 30 minutes.
- o Humidity sensor
- Humidity sensor activation threshold is adjustable from 60 % to 90 %.

## Control

- Manual:
- The fan is operated via a light switch (not included in the delivery set).
- The fan is operated via the built-in pull cord switch «S» (option).

#### Automatic:

- By the MCD 60/0.3 electronic control unit. The control unit is supplied separately.
- By the timer (option). When the fan is turned on by the external switch, the turn-on delay timer is activated for 10 seconds up to 2 minutes. After the external switch is turned off, the fan keeps operating for a set turn-off delay time period, adjustable from 2 to 30 minutes.
- By the timer and the humidity sensor (option). If the humidity level in the room exceeds the set value (60–90 %), the fan switches on automatically and operates until the humidity level drops to the standard level. Then the fan continues operating within the time period according to the turn-off delay timer setting (from 2 to 30 minutes) and shuts down.

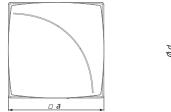


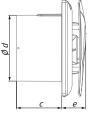
**SILENT & ENERGY SAVING** 

# MOON

#### Overall dimensions and mounting

- The fan is installed directly into the ventilation shaft.
- Flexible duct connection is recommended in case of the remote ventilation shaft location. The air duct is connected to the fan exhaust flange through a clamp.
- Fixation to the wall or ceiling with screws.

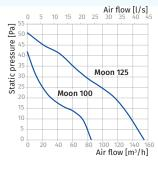




Dimensions [mm]	□ a	с	Ød	e
Moon 100	180	79	99	38
Moon 125	180	85	124	45

## Technical data

Model	Moon 100	Moon 100 (220-240V/60Hz)	Moon 125
Voltage [V]	220-240	220-240	220-240
Frequency [Hz]	50	60	50
Power [W]	7.5	7.5	18
Current [A]	0.05	0.05	0.11
RPM [min-1]	2000	2000	2200
Air flow [m³/h] (l/s)	85 (24)	85 (24)	155 (43)
SFP [W/l/s]	0.31	0.31	0.42
Noise level [dBA]	25	25	33
Weight [kg]	0.51	0.51	0.75



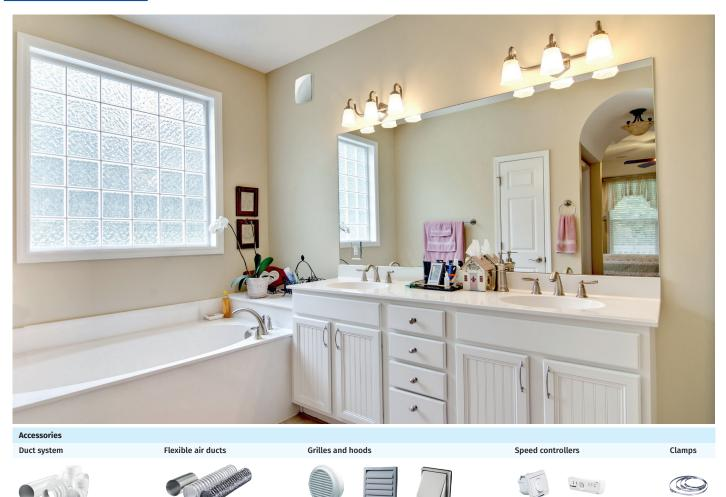
CDT E1.8

MCD 60/0.3

Designation key			
Moon	100	(220-240V/60Hz)	н
Model	Spigot diameter	Frequency 60 Hz	Option



## Application example



Decor, GM

BlauFlex

BlauPlast

K, KZ